# **O2EVENTS**



# RACE 4 <u>FUN TRI EVENT GUIDE</u>







### **FUN TRI EVENT GUIDE**

**KEY DETAILS** 

**LOCATION** 

Trevor Barker Oval, Sandringham

**FUN TRI** 

250M SWIM / 8KM CYCLE / 3KM RUN

**SATURDAY 8 FEBRUARY** 

**Race Kit Collection** 

12:00pm - 2:00pm

Tri Alliance Tips & Tricks

Free Triathlon Clinic 12:30pm - 2:00pm

**SUNDAY 9 FEBRUARY** 

**DISTANCE** 

Fun Tr

**Race Kit Collection** 

5:30am - 7:00am

**Bike Mechanic** 

In venue on event day between 6:00am and 8:30am

**Bike Check-In** 

5:30am - 7:00am

**Pre Race Briefing** 

7:00am at Swim Start

**RACE START** 

7:15am

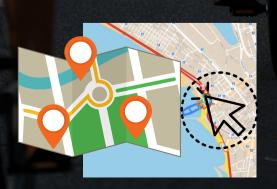
**Presentations** 

Approx. 9:00am - Listen For Announcement Post Race

Post Race Bike Collection

After everyone from the Fun Tri is off the Cycle Leg. Please collect your bike, and exit via the Southern Ticket Booth

# INTERACTIVE COURSE MAP




# TRI-ALLIANCE TRIATHLON TIPS AND TRICKS

Keen to learn more before your race? Collect your Kit on Saturday, and attend Tri-Alliance Tips and Tricks. This includes a walk through of transition and Q&A interactive session. Free Registration Here.

# **FUN TRI EVENT GUIDE**

## ARRIVING AND DEPARTING TREVOR BARKER OVAL

Please arrive on foot with your bike via the Southern Gate at Jetty Road. Do not park along Jetty Rd, or the car parks on either side of the football oval. For those arriving early there is space in the Brighton Beach Train Station Carpark and Sandringham Station Car Park.







## **FUN TRI EVENT GUIDE**

# **BIKE CHECK-IN AND COLLECTION EVENT DAY**

Please note all bikes will be checked in and out of the road side, southern end of transition.



## **FUN TRI EVENT GUIDE**

## PREPARING FOR EVENT DAY

#### **TRANSPORT & PARKING**

#### **PUBLIC TRANSPORT WHERE POSSIBLE**

We highly suggest that all competitors ride or take public transport, due to limited parking space and traffic congestion on race-day.

#### **PARKING**

- Please DO NOT park along Jetty Rd, or the car parks on either side of the football oval.
- For those arriving early there is space in the Brighton Beach Train Station Carpark, Sandringham Station Car Park.

## **RACE DAY CHECKLIST**

#### **GENERAL**

- Gear Bag
- Race Kit (swim cap, stickers, wristband & timing band)
- Watch or heart rate monitor & band
- Energy Bars, Gels & Fluid
- Sunscreen
- Talcum Powder (for shoes)
- Vaseline (to prevent chafing)
- Race Belt (Olympic distance competitors)
- Black Permanent Marker (number right arm, category - left calf)

#### **SWIM**

- Swim Suit or Tri Suit
- Transition Towel (brightly coloured)
- Goggles x 2 (or a spare strap/nose piece)
- Swim Cap (part of your race kit)
- Wet Suit
- Body Glide, baby oil or Vaseline (to help remove wetsuit)
- Ear and nose plugs if required

#### **BIKE**

- Bike and Helmet
- Bike shoes or runners
- Water Bottle x 2
- Sunglasses
- Bike Computer
- Socks
- Track Pump or check tyre pressure beforehand
- Tool Bag with spare tubes and repair tools
- Race wheels
- Electricial Tape (to fasten gels or repair kit to your bike

#### **RUN**

- Running Shoes (with elastic laces for a quicker transition!)
- Hat (for sun protection)
- Sunglasses (second clean pair if required)
- Socks (if preferred)

#### **POST RACE**

Clothing (dry, warm clothing for post race)

## **FUN TRI EVENT GUIDE**

### **RACE KIT**

#### **RACE KIT COLLECTION**

Saturday OR Sunday. Refer to event timetable.

#### WHAT'S IN YOUR RACE KIT?

- Security Wristband Attach to either wrist.
- Helmet Sticker Attach to RIGHT-HAND SIDE of helmet.
- Bike Security Sticker Attach the sticker to the handlebars/head stem of your bike.
- Swim Cap Your swim cap will signify your wave start.
- <u>Timing Band</u> Securely attach to your ankle to ensure you receive accurate times. Teams receive one timing band which needs to be exchanged at your bike rack in the compound. If you withdraw during the race please return to the timing band collection area at the finish line. All athletes must hand back their timing band after they finish (including series athletes). There is a \$80 charge for any bands lost, damaged or not returned at the finish.



#### NUMBER WRITING

Race Number from E-Ticket to be written on the outside of your <u>right</u> arm. The category letter (found on info board) goes on the back of your <u>right</u> calf (this is so you can tell who is in the same category as you out on course).

<u>There will NOT be the ability to do this at the event site.</u> Please note that you WILL be able to start if you have forgotten but we encourage you to perform this at home.

REAR OF R CALF	CATEGORY
R	12 - 13 Male and Female
S	14 - 15 Male and Female
Т	16 - 10 Male and Female
U	20 - 29 Male and Female
V	30 - 39 Male and Female
W	40 - 49 Male and Female
Х	50+ Male and Female
Υ	Family & Friends & Para Athletes Male & Female
Z	Teams



# **FUN TRI EVENT GUIDE**

## **GETTING READY TO RACE**

#### **BIKE COMPOUND ENTRY**

Proceed to the bike compound entry. Helmet must also be on and secured. You will need to collect your Race Kit and apply all required stickers and wristbands to enter the bike compound.

#### **BIKE RACK SETUP**

There will be a bike rack space clearly marked with your race number and your name on it. If your name does not appear on the sticker or if you cannot find your race number on a rack; please see a transition marshal for assistance. Saturday Late Entries will find their bike rack on the end row, marked "Late Entries" (or blank).

Remember to arrange gear on the rightside of the bike.

#### **BAG COMPOUND**

There will be a fenced off area managed by volunteers near the bike compound for any large bags. Your race number will be written on a tag which will be attached to your bag. We strongly recommend that no valuables are left in this area and you name all your belongings.

#### **RACE BRIEFING**

There will be a race briefing at the swim start approximately 15 minutes prior to the first wave start for each category.



## **FUN TRI EVENT GUIDE**







## FUN TRI EVENT GUIDE

## OTHER IMPORTANT INFORMATION

#### **ROAD CLOSURES**

There will be road closures of Beach Road that will affect traffic and access to parking on the race day if you have an enquiry about traffic and road closures, please contact our Traffic Enquiries Line.

Traffic Enquiries Line: 0456 479 606. Operational - Saturday 9am-5pm and Sunday 5am - midday.

#### **SUNDAY 9 FEBRUARY 2025**

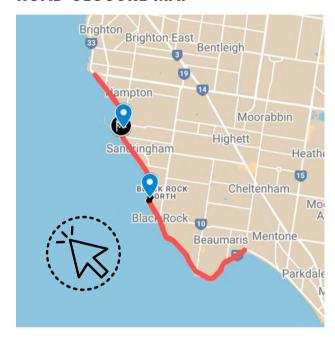
Beach Road Closed
From – South Road, Brighton to
Charman Road, Beaumaris from
6.00am to 11:00am
Managed Crossings on Course.

Access to Sandringham Yacht Club Crossing Beach Road – from Georgiana St to Jetty Road, Sandringham.

Access to Black Rock Yacht Club

Crossing Beach Road – from Bayview Cres to
Cerberus Way, Black Rock.

#### **ROAD CLOSURE MAP**



#### **WEATHER**

O2 Events will communicate with the Weather Bureau regarding specific details of possible weather conditions including intensity, duration and likelihood. In the instance the event is adversely affected by extreme weather, consultation between O2 and relevant authorities will be held to determine the actions required with the safety of participants, staff and the public at the forefront of any decision made.

Water quality - In the instance of large volumes of rain in the days before the event that negatively affect water quality, a call won't be made until the event morning itself of whether to cancel the swim leg and instead have a Run / Bike / Run. The decision is left until the event morning to give a swim every chance of occurring, and pollution clearing. Please follow our facebook for the most up to date information in these instances <a href="https://www.facebook.com/2XUtriseries/">https://www.facebook.com/2XUtriseries/</a>.

## **FUN TRI EVENT GUIDE**

## **RACING - TECHNICAL REGULATIONS**

#### **GENERAL CONDUCT - COMPETITORS MUST:**

- Practice good sports conduct at all times
- Competitors are responsible for following the <u>Triathlon</u> <u>Australia Race Competition Rules</u> and any special rules applicable to the event.
- Obey instructions from event officials, marshals, and Police.
- Obey traffic regulations unless otherwise instructed by an event official
- Treat other competitors, officials, volunteers and spectators with respect
- Know and keep on the designated event course
- Not wear electronic devices e.g. iPod, mobile phone etc.
- Not obstruct or interfere with the forward progress of another competitor or jeopardise the safety and welfare of another competitor or race official or spectator or member of the public
- Only accept assistance from an event official, otherwise no outside assistance.
- Not discard any equipment or litter on the course except at approved dedicated location (do not litter)

#### **BIKE COMPOUND**

All bags should be removed from transition prior to transition closing for the start of the event.

#### **SWIM CONDUCT - COMPETITORS:**

- · Must wear the swim cap provided
- May use any swimming stroke for propulsion through the water, and may tread water or float
- May stand on the bottom or rest by holding an object e.g. boat, buoy or paddleboard. However, they must not make forward progress whilst doing this.
- Should raise an arm overhead and call for assistance in an emergency. If assistance is rendered beyond resting, the competitor will be deemed to have not finished the event.
- Must take all their equipment i.e. swim cap and goggles to their designated rack in transition
- Any competitor receiving an infringement penalty may be required to serve a Stop-Start Penalty with the Technical Official where the infringement occurred on the course

#### CYCLE CONDUCT - COMPETITORS:

- Must wear footwear and a top.
- Must wear a helmet approved by a testing authority and it must remain securely fastened at all times once the bike is removed from the rack, on the bike course and until bike is replaced on bike rack.

# WHAT'S DRAFTING AND HOW DO I AVOID DOING IT ON THE BIKE LEG?

7m Drafting Rule @ 2XU Tri-Series



# UNDERSTANDING BEACH RD CLOSURE AND RESIDENT ACCESS LANE

DO NOT ENTER

Coned lane on the resident side of

Beach Rd,

'Resident Access Lane'



# HOW TO CORRECTLY FIT YOUR HELMET?

WATCH THIS SHORT VIDEO ON HOW TO CORRECTLY FIT YOUR HELMET



## **FUN TRI EVENT GUIDE**

#### **CYCLE CONDUCT - COMPETITORS (CONT.)**

- Must cycle in single file on left hand side of bike course unless passing. Failure to do so will incur a penalty for a blocking infringement
- Must keep a distance of 7 meters between leading edge of front wheel of the forward bike and leading edge of front wheel of following bike, unless passing.
- Draft zones may overlap for safety reasons, leaving or entering transition and when making an acute/U turn
- Have 15 seconds to pass through the 7 meter draft zone and must be gaining on the forward competitor at all times. After passing must move to the left when safe to do so.
- Competitor passed must immediately drop back out of the draft zone of forward competitor before attempting to repass. Distance between two competitors must be increasing.
- Competitors reported for drafting, or an illegal pass, will be shown a BLUE card by a Technical Official.
- In both cases they will be asked to confirm their race number, be told of the infringement and to report for a 3 minute time penalty at the next Penalty Box on the cycle course.
- Failure to observe the above will result in a disqualification for failing to serve the penalty
- Competitors reported for blocking may be shown a YELLOW card by a Technical Official, and may be given a stop and go penalty, which is to be served in the Penalty Box.

#### **RUN CONDUCT - COMPETITORS**

- Must wear shoes and a top
- Outside assistance is not permitted

#### **PENALTIES**

- Infringement of the rules may result in one of the following penalties:
- Yellow Card Stop -Start penalty to be served with the Technical Official where the infringement
  occurred on the course excluding the cycle course. Generally swim, transition and run segments
  of the course will be served with a technical official, for cycle leg this needs to be served in the
  penalty box.
- **Blue Card** on cycle leg of course is shown for an infringement then a 3 minute time penalty must be served at the next Penalty Box on the cycle course. Two or more blue cards may result in a disqualification.
- Red Card is shown for a major infringement. Competitor may complete event but Race Referee
  will rule on the infringement at conclusion of event and if ratified, competitor will be disqualified.



**MORE INFO HERE** 

#### **DRAFT ZONE DISTANCE 7M**

- Keep left

- Pass within allowed time

- Continue momentum after passing

- Drop out of draft zone on being passed

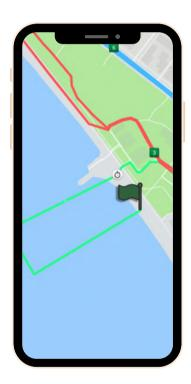
- Never pass on the left

# **FUN TRI EVENT GUIDE**

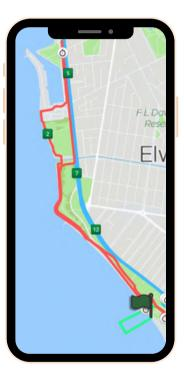
## **SPORTSPLITS TRACKER**

LIVE ATHLETE TRACKER

Live Athlete Tracker MPW. Search race number or name to track athletes live (Sprint, Fun Tri & Olympic). This includes the Bike Leg with 'Active Timing Chips'!







Remember to get your family & Friends to Download 'SportSplits Tracker' App <u>here</u>.



Return Timing Chips At The Finish Line. Unreturned Timing Chips \$80 Charge.